

### WLI-WATER LEVEL INDICATOR SUBMITTAL

#### 0-100% Water Level Indicators

NEW MORE RELIABLE TECHNOLOGY by Waterline Controls FOR SPECIFYING ENGINEERS WITH A TESTED & PROVEN TRACK RECORD in MRO APPLICATIONS for 10+ years.

Our controls can REPLACE ALL SENSOR & CONTROL TYPES in ALL water based applications.

We ARE NOT similar to float switches, capacitive, conductive, ultrasonic, or pressure transducers. We ARE more reliable, easy to operate, & last longer



#### **Benefits:**

- Permanently eliminate float switches
- Water quality does not matter
- o Sensor will not plate, foul, or deteriorate
- o Flexibility in design to meet any scenario
- High-voltage is not near water
- Little to no maintenance
- Never needs recalibration
- Stand-alone controls
- o Connections for BMS, BAS, or fire panel
- Less than 1% failure rate in the field
- Limited lifetime warranty
- Fully Commercialized

#### **Features:**

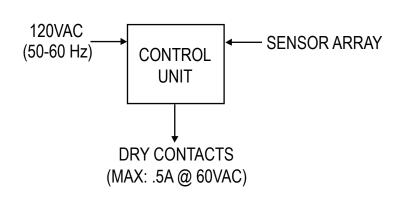
- Dry contacts for BMS, BAS, or fire panel
- o Power relays for valves, pumps, etc.
- o Intuitive LED indicators
- Optional temperature sensor controlled relay
- NEMA 4x control enclosure
- o Controls can be mounted in equipment room w/ sensor wired remotely
- Intrinsically safe
- o Color coded sensor rods & wires for intuitive installation
- Fully automated by microprocessor
- Push-button for relay test
- o Only moving parts are replaceable relays
- o Modular construction

Toll Free: 888-905-1892 www.waterlinecontrols.com
Email: info@waterlinecontrols.com



## WLI-WATER LEVEL INDICATOR SUBMITTAL

## 0-100% Water Level Indicators



#### DRY CONTACTS (MAX: .5A @ 60V AC)

| 0             | 20       | 40       | 60     | 80       | 100      |
|---------------|----------|----------|--------|----------|----------|
| Q             | Q        | Q        | Q      | Q        | Q        |
| $\frac{1}{7}$ | <u>+</u> | <u> </u> | Ţ      | <u> </u> | <u>+</u> |
|               |          |          |        |          |          |
| $\cup$        | $\cup$   | $\cup$   | $\cup$ | $\cup$   | $\cup$   |

#### **LED INDICATORS**

(INTERNAL TO THE CONTROL UNIT)

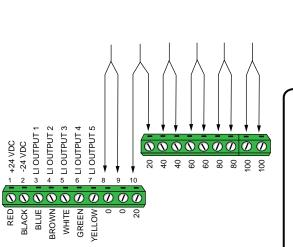
| POWER              | 0 | 20                 | 40 | 60 | 80 | 100 |
|--------------------|---|--------------------|----|----|----|-----|
| 9                  | 9 | 9                  | 9  | 9  | 9  | 9   |
| <b>\rightarrow</b> |   | <b>\rightarrow</b> |    |    |    |     |
|                    |   |                    |    |    |    |     |

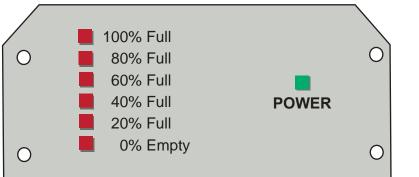
Toll Free: 888-905-1892 www.waterlinecontrols.com
Email: info@waterlinecontrols.com

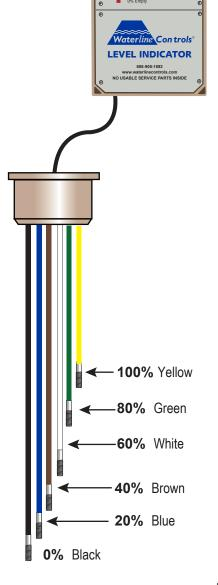


## WLI-WATER LEVEL INDICATOR SUBMITTAL

## 0-100% Water Level Indicators







Toll Free: 888-905-1892 www.waterlinecontrols.com Email: info@waterlinecontrols.com



# WLI-WATER LEVEL INDICATOR SUBMITTAL SENSOR APPROVAL SHEET

#### **CUSTOMER** 3" Slip Plug (PVC) -Standard sensor cable length is 50ft. 1 3/4" 3" Slip Fitting Sequence of Operation (SOO): PO# 1) When the water level contacts the YELLOW rod, the 100% LED indicator and 100% dry contact turn on. When the water level falls below the YELLOW rod, the LED indicator and dry contact turn off. SO# 2) When the water level contacts the GREEN rod, the 80% LED indicator and 80% dry contact turn on. When the water level falls below the GREEN rod, the LED indicator and dry contact turn off. SHIP DATE B 3) When the water level contacts the WHITE rod, the 60% LED indicator and 60% dry contact turn on. When the water level falls below the WHITE rod, the LED Yellow (100%) indicator and dry contact turn off. QUANTITY All rods are 304 stainless steel 4) When the water level contacts the BROWN rod, the Green (80%) 40% LED indicator and 40% dry contact turn on. When the water level falls below the BROWN rod, the LED White (60%) **PRODUCT** indicator and dry contact turn off. 5) When the water level contacts the BLUE rod, the 20% -Brown (40%) LED indicator and 20% dry contact turn on. When the water level falls below the BLUE rod, the LED indicator Blue (20%) WIRE LENGTH (ft) and dry contact turn off. ·Black (0%) 6) When the water level contacts the BLACK rod, the 0% \*Rod lengths are unrestricted LED indicator and 0% dry contact turn on. When water

Waterline Controls, Inc. P.O. Box 12544 Scottsdale, Arizona 85260 Toll Free: 888-905-1892 info@waterlinecontrols.com www.waterlinecontrols.com

\*Dimensions should be calculated from the top of the tank or riser down to the required alarm level(s) in inches. Be sure to take into account any riser pipes or manway risers.

| ROD INDICATOR |      | FIXED LENGTH |         |  |
|---------------|------|--------------|---------|--|
|               | 100% | Α            | 10-3/8" |  |
|               | 80%  | В            | 14"     |  |
|               | 60%  | С            | 15-1/2" |  |
|               | 40%  | D            | 16-3/8" |  |
|               | 20%  | Е            | 17"     |  |
|               | 0%   | F            | 17"     |  |

level falls below the BLACK rod, the LED indicator and

dry contact turn off.

The WLI comes with 18 45.5" extension rods. This will extend each sensor rod to a minimum of 136.5". Rods can be cut to desired length. Additional extension rods can be purchased as needed.

Name:

All ends: 1/4 - 20 Threaded

Company:

Signature:

Date:

## Electronic Water Level Management Systems

## 5 Year Limited Warranty - Water*Line* Controls®

The 5 Year Limited Warranty is extended to the original consumer purchaser of this Water*Line* Controls manufactured by Water*Line* Controls, Scottsdale, Arizona. Water*Line* Controls warrants the unit, including the parts and components thereof, to be free of defects in material and workmanship under normal use and service conditions. This warranty does not cover plumbing or normal replacement items and parts, including gaskets and O-rings. Water*Line* Controls does not cover improper installation of the unit or its parts. If you have any questions regarding the installation of your Water*Line* Controls unit, please feel free to contact us. Be sure to include the serial number of your unit.

The 5 Year Limited Warranty commences on the date of installation. Parts discovered to have manufacturing defects within 1 Year of installation shall be replaced at no charge to the original consumer. Defects discovered after one year and up to the fifth year following the installation, shall be replaced at a fee of \$275.00 per item. Water*Line* Controls will repair or replace, at its option, a unit or part proved to be defective within the warranty period and under the conditions of this 5 Year Limited Warranty.

This 5 Year Limited Warranty does not apply if the failure is caused or contributed by any of the following: power failure or reduction of power supplied to the unit, unusual atmospheric conditions, improper handling, improper storage, winter freezing, abuse, improper installation, unsuitable application, lack of reasonable and necessary maintenance, natural disasters, or repairs/alterations made or attempted by other than Water*Line* Controls or an Authorized Technician approved by Water*Line* Controls.

The consumer must deliver or ship the unit or warranty parts freight prepaid to Water*Line* Controls. Authorization to return an item to Water*Line* Controls must be obtained from Water*Line* Controls Customer Service Department at 888-905-1892. For further assistance with this process please contact the Customer Service Department. Be sure you insure your shipment against loss or damage in transit.

Water*Line* Controls is not responsible for the cost of removal of the unit or parts of the unit, damages due to removal, or any other expenses incurred in shipping the unit or parts to or from Water*Line* Controls or its closest Authorized Service Center or the installation of the repaired or replaced unit. The consumer must bear these expenses.

THIS 5 YEAR LIMITED WARRANTY IS IN LIEU OF ALL OTHER WARRANTIES, EXPRESSED OR IMPLIED, INCLUDING THE IMPLIED WARRANTIES OF MERCHANTABILITY AND FITNESS FOR A PARTICULAR PURPOSE AND ALL SUCH OTHER WARRANTIES ARE DISCLAIMED EXCEPT TO THE EXTENT ANY IMPLIED WARRANTY MAY BE IMPOSED BY STATE CONSUMER LAW. ANY SUCH IMPLIED WARRANTY IMPOSED BY STATE CONSUMER LAW IS LIMITED IN DURATION TO ONE (1) YEAR FROM THE DATE OF INSTALLATION. IN NO EVENT SHALL WATER*LINE* CONTROLS BE LIABLE FOR INCIDENTAL OR CONSEQUENTIAL DAMAGES OR ANY NATURE OR KIND OR FOR DAMAGES TO PERSONS OR PROPERTY, INCLUDING ANY DAMAGE RESULTING FROM THE USE OF THE UNIT WITH A SUBSTANDARD WATER CIRCULATION OR SUPPLY SYSTEM.

Some states do not allow limitations on how long an implied warranty lasts, or the exclusion or limitation of incidental or consequential damages, so the above limitations may not apply to you.

This limited warranty is valid only in the United States of America and Canada.

WaterLine Controls • PO Box 12544 Scottsdale • Arizona 85260

Phone: 888-905-1892 Email: info@waterlinecontrols.com

© SDI 2022